

Originally Issued: 07/25/2014

Revised: 07/30/2019

Valid Through: 07/31/2020

MCA CLAY ROOF TILE 1985 SAMPSON AVENUE CORONA, CALIFORNIA 92879 (951) 736-9590 www.mcatile.com

MCA CLAY ROOF TILES

CSI Section: 07 32 13 Clay Roof Tiles

1.0 RECOGNITION

MCA Clay Roof Tiles recognized in this report have been evaluated for use as a roof covering. The durability, weather resistance, wind uplift resistance, and roof fire classification properties of the MCA Clay Roof Tiles were evaluated for compliance with the following codes:

- 2015, 2012 and 2009 International Building Code[®] (IBC)
- 2015, 2012 and 2009 International Residential Code[®] (IRC)
- 2014 Florida Building Code (FBC) and 2014 Florida Residential Code (FRC) - See attached Supplement

2.0 LIMITATIONS

Use of the MCA clay roof tiles described in this evaluation report is subject to the following limitions:

2.1 The roof tiles shall be manufactured, identified and installed in accordance with this report, the applicable code and the Roof Tile Installation Manual.

2.2 Roof sheathing and roof framing shall be designed for the design loads determined in accordance with the applicable code.

2.3 MCA clay roof tiles are manufactured in Corona, California, and Handa, Aichi, Japan, under a quality control program administered by RADCO, a Twining Company.

3.0 PRODUCT USE

3.1 General: MCA clay roof tiles described in this report are used as roof covering materials complying with Chapter 15 of the IBC and Chapter 9 of the IRC, and may be used where Class A, B or C roof assemblies are required.

3.2 Installation

3.2.1 Installation General: The MCA clay roof tiles shall be installed in accordance with the Concrete and Clay Roof Tile Installation Manual for Moderate Climate Regions (Roof Tile Installation Manual), dated July 2015, published by the Tile Roofing Institute and the Western States Roofing Contractors Association, recognized in Uniform ES ER-2015, except as modified in this evaluation report. The Roof Tile Installation Manual and this report shall be available at all times on the jobsite during installation. Where conflicts between this report and the installation instructions occur, the more restrictive shall govern.

3.2.2 Adhesively Attached Systems: The MCA clay roof tiles may be installed with roof tile adhesives that are recognized in an approved evaluation report for use in clay roof tile applications. Installations, including underlayment, shall be in accordance with the adhesive manufacturer's approved evaluation report.

3.2.3 Wind Resistance: Attachments shall be in accordance with Section 1507.3.7 of the IBC and Section R905.3.7 of the IRC, as applicable, and the Roof Tile Installation Manual.

For installations beyond the provisions of IBC Table 1507.3.7 and IRC Section R905.3.7, as applicable, the fastening systems shall be determined to withstand the required aerodynamic uplift moment in accordance with the Design Considerations for High Wind Applications, in Appendix B of the Roof Tile Installation Manual.

3.2.4 Fire Classification: MCA clay roof tiles, installed in accordance with this evaluation report, are Class A roof coverings in accordance with Section 1505.2 of the IBC and Section R902.1 of the IRC, as applicable. Roof classifications for adhesively attached systems shall be in accordance with the adhesive manufacturer's approved evaluation report.

3.2.5 Roof Slope Limitations: MCA clay roof tiles shall be installed at a minimum roof slope of 2¹/₂:12 (21 percent) except for the MIF108 Interlocking Flat, Improved-S and Oriental tiles which shall be installed at a minimum roof slope of 4:12 (33 percent).

3.2.6 Underlayment: Underlayment shall be in accordance with the applicable code.

3.2.7 Reroofing Applications: MCA clay roof tiles may be installed over existing roofs provided the requirements of Section 1511 of the 2015 IBC (Section 1510 of the 2012 and 2009 IBC) and Section R908 of the 2015 IRC (Section R907



Copyright © 2019 by International Association of Plumbing and Mechanical Officials. All rights reserved. Printed in the United States. Ph: 1-877-4IESRPT • Fax: 909.472.4171 web: www.uniform-es.org • 4755 East Philadelphia Street, Ontario, California 91761-2816 – USA



Originally Issued: 07/25/2014

Revised: 07/31/2019

Valid Through: 07/31/2020

of the 2012 and 2009 IRC), as applicable, are met. Roof classifications are as noted in Section 4.4 of this report.

4.0 PRODUCT DESCRIPTION

4.1 Product information: MCA clay roof tiles are machineformed from natural clay and kiln-fired to obtain the required strength and performance. Glazed tiles have an acrylic glaze surface. Ridge, gable, hip, bird stop and turret accessory tiles are also available. Figure 1 of this report shows the roof tile profiles.

4.2 One-Piece Mission Tile: One-Piece "S" Mission tiles are S-shaped approximately 19 inches long (483 mm), 14¹/₂ inches (368 mm) wide and an average of ¹/₂-inch thick (12.7 mm). The installed tile with a 3-inch (76.2 mm) head lap and 2³/₄-inch (69.9 mm) side lap weigh 7.8 pounds per square foot (38.1 kg/m²). Tiles have two nail holes in the pan and one nail hole in the cover side. The tiles are Grade 1, Type I in accordance with ASTM C1167.

4.3 Classic "S" Mission Tile: Classic "S" Mission tiles are S-shaped approximately 19 inches (483 mm) long, 12 inches (305 m) wide and an average of $\frac{1}{2}$ inch (12.7 mm) thick. The installed tiles with a 3-inch (76.2 mm) head lap and $\frac{23}{4}$ -inch (69.9 mm) side lap weigh 7.9 pounds per square foot 38.6 kg/m²). Tiles have two nail holes in the pan tile and one nail hole in the cover tile. The tiles are Grade 1, Type I in accordance with ASTM C1167.

4.4 Size 88 "S" Tile: Size 88 "S" tiles are high-profile S-shaped approximately 18 inches (457 mm) long, 12.5 inches (317 mm) wide and an average of $\frac{1}{2}$ inch (12.7 mm) thick. The installed tiles with a 3-inch (76.2 mm) head lap and 1.4-inch (35.6 mm) side lap weight 7.8 pounds per square foot (38.1 kg/m²). Tiles have two nail holes in the pan tile and one nail hole in the cover tile. The tiles are Grade I, Type I in accordance with ASTM C1167.

4.5 Corona Tapered Mission Tile: Corona Tapered Mission tiles consist of rounded pan and cover units approximately 19 inches (483 mm) long, 8.7 inches (221 mm) wide at the nose and 5.6 inches (142 mm) wide at the head and approximately ½ inch (12.7 mm) thick. The installed tiles with a 3-inch (76.2 mm) head lap and 12-inch (305 mm) center-to-center spacing weigh 10.7 pounds per square foot (52.2 kg/m²). Cover tiles are provided with one nail hole at the top. The tiles are Grade 1, Type I in accordance with ASTM C1167.

4.6 Classic Tapered Mission Tile: Classic Tapered Mission tiles consist of rounded pan and cover units approximately 19 inches (483 mm) long, 7¼ inches (184 mm) wide at the nose and 6¼ inches (159 mm) wide at the head and approximately ½ inch (12.7 mm) thick. The installed tiles with a 3-inch (76.2 mm) head lap and 10-inch (254 mm) center-to-center spacing weigh 10.4 pounds per square foot (50.8 kg/m²). One

nail hole is provided at the top of each cover tile. The tiles are Grade 1, Type I in accordance with ASTM C1167.

4.7 Roman Pan Tile: Roman Pan tiles consist of a flat pan tile and rounded Classic or Corona cover unit. Pan tiles are approximately 19 inches (483 mm) long, 10 inches (254 mm) wide and $\frac{1}{2}$ inch (12.7 mm) thick. The pan tiles are Grade 1 Type III, in accordance with ASTM C1167. When used with Classic Tapered Mission tile cover units installed with a 3-inch (76.2 mm) head lap and 12-inch (305 mm) center-tocenter side spacing the installed weight is 10.4 pounds per square foot (50.8 kg/m²). When used with Corona Tapered Mission tile cover units installed with a 3-inch (76.2 mm) head-lap and 13-inch (330 mm) center-to-center side spacing the installed with a 3-inch (50.8 kg/m²).

4.8 8-Inch Straight Mission Tile: 8-inch Straight Barrel Mission tiles consist of semi-cylindrical pan and cover units each approximately 19 inches (483 mm) long, 8 inches (203 mm) wide and $\frac{1}{2}$ inch (12.7 mm) thick. The installed tiles with a 3-inch (76.2 mm) head lap and 11-inch (279 mm) center-to-center spacing weigh 10.7 pounds per square foot (52.2 kg/m²). Tiles are provided with one nail hole at the top. The tiles are Grade 1, Type I in accordance with ASTM C1167.

4.9 10-Inch Straight Mission Tile: 10-inch Straight Barrel Mission tiles consist of semi-cylindrical pan and cover units each approximately 19 inches (483 mm) long, 10 inches (254 mm) wide. The tiles are approximately $\frac{1}{2}$ inch (12.7 mm) thick at the center and taper to $\frac{7}{16}$ inch (11.1 mm) thick at the sides. The installed tiles with a 3-inch (76.2 mm) head lap and 13¹/₂-inch (343 mm) center-to-center spacing weigh 10.2 pounds per square foot (49.8 kg/m²). Tiles are provided with one nail hole at the top. The tiles are Grade 1, Type I in accordance with ASTM C1167.

4.10 Oriental Tile: Oriental tiles are interlocking, medium profile, convex-dished tiles approximately 12 inches (305 mm) long, 12 inches (305 mm) wide and an average of $\frac{5}{8}$ -inch (15.9 mm) thick. The installed tile with a $2\frac{1}{2}$ -inch (63.5 mm) head lap weigh 8.6 pounds per square foot (42.0 kg/m^2). One nail hole is provided in the top of the pan portion and two lugs are provided on the back of each tile. The tiles are Grade 1, Type II in accordance with ASTM C1167.

4.11 MIF108 Interlocking Flat Tile: MIF108 Interlocking Flat tile are interlocking low-profile tiles approximately 14 inches (356 mm) long, $13^{2}/_{3}$ (347 mm) inches wide and an average of $1\frac{1}{2}$ -inch (38.1 mm) thick. The installed tile with a 2-inch (50.4 mm) head lap and $1^{5}/_{8}$ -inch (41.3 mm) side lap weigh 8.2 pounds per square foot (40.0 kg/m²). Two nail holes are provided at the top of each tile. The tiles are Grade 1, Type III in accordance with ASTM C1167.



Originally Issued: 07/25/2014


Revised: 07/31/2019

Valid Through: 07/31/2020

4.12 Improved-S Tile: Improved-S tile are medium-profile S-shaped interlocking tiles approximately 12.2 inches (310 mm) long, $12^{1/4}$ inches (311 mm) wide and an average of 0.70-inch (17.8 mm) thick. The installed tiles with a $2^{1/2}$ -inch (63.5 mm) head lap weigh 10.0 pounds per square foot (48.8 kg/m²). Two nail holes are provided in the pan portion and two lugs are provided on the back of each tile. The tiles are Grade 1, Type II in accordance with ASTM C1167.

5.0 IDENTIFICATION

Shipping pallets are identified with the report holder's name (MCA Clay Roof Tile), address, product name, installed weight, approved inspection agency (RADCO, a Twining Company), the UES Mark of conformity, and evaluation report number. Tiles manufactured at the Corona, California, facility are marked with "MCA", Improved-S and Oriental tiles are marked with "KTH" or "MTK", MF108 tiles are marked with "KTA". Either Mark of Conformity may be used as shown below:



6.0 SUBSTANTIATING DATA

Data in accordance with ICC-ES AC180, dated February 2012 (editorially revised April 2015), manufacturer's descriptive literature and installation instructions. Test results are from laboratories in compliance with ISO/IEC 17025.

7.0 STATEMENT OF RECOGNITION

This evaluation report describes the results of research carried out by IAPMO Uniform Evaluation Service on MCA Clay Roof Tiles to assess conformance to the codes shown in Section 1.0 of this report, and serves as documentation of the product certification. MCA Clay Roof Tiles are produced at locations noted in Section 2.3 of this report under a quality control program with periodic inspection under the supervision of IAPMO UES.

Svian Derben

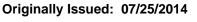
Brian Gerber, P.E., S.E. Vice President, Technical Operations Uniform Evaluation Service

Richard Beck, PE, CBO, MCP Vice President, Uniform Evaluation Service

Run Chaney **GP Russ Chaney CEO, The IAPMO Group**

For additional information about this evaluation report please visit www.uniform-es.org or email us at info@uniform-es.org

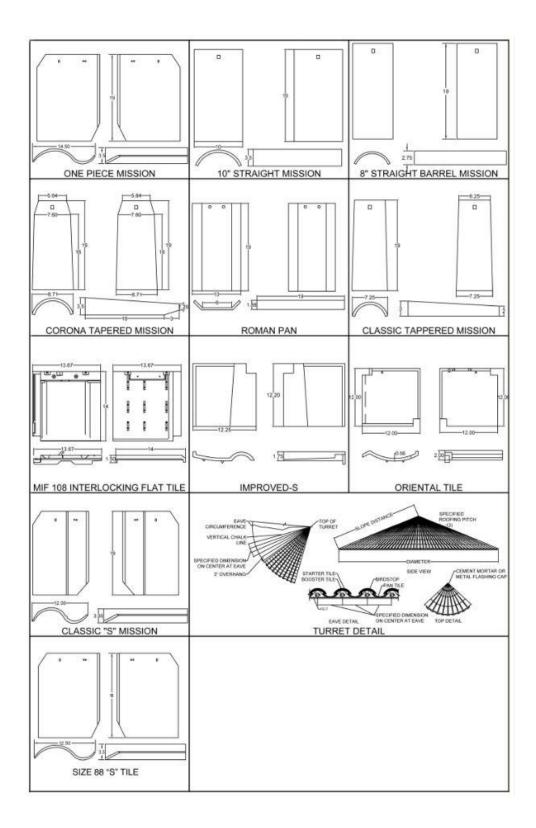




Revised: 07/31/2019

Valid Through: 07/31/2020

Figure 1 - MCA Clay Roof Tile Profiles





Originally Issued: 07/25/2014

Revised: 07/31/2019

Valid Through: 07/31/2020

FLORIDA SUPPLEMENT

MCA CLAY ROOF TILES 1985 Sampson Avenue Corona, California 92879 (951) 736-9590 www.mcatile.com

CSI Section: 07 32 13 Clay Roof Tiles

1.0 RECOGNITION

MCA Clay Roof Tiles recognized in ER-356 have been evaluated for use as a roof covering. The durability, weather resistance, wind uplift resistance, and roof fire classification properties of the MCA Clay Roof Tiles were evaluated for compliance with the following codes:

- 2014 Florida Building Code, Building (FBC-Building)
- 2014 Florida Building Code, Residential (FBC-Residential)

2.0 FINDINGS

The MCA clay roof tiles described in IAPMO UES ER-356 complies with the 2014 FBC, Building and the 2014 FBC, Residential. The design and installation of the MCA clay roof tiles shall be in accordance with the 2012 International Building Code and the 2012 International Residential Code as noted in ER-356. The MCA clay roof tiles shall be installed in accordance with the requirements of the FRSA/TRI *Florida High Wind Concrete and Clay Roof Tile Installation Manual*, Fifth Edition where the V_{asd} is determined in accordance with FBC, Building Section 1609.3.1, FBC, Residential Section R301.2.1, or the recommendations of RAS 118, 119 or 120.

Load combinations shall be in accordance with Sections 1605.2 or 1605.3 of the FBC, Building as applicable.

Design wind loads shall be in accordance with Section 1609.5 of the FBC, Building or Section R301.2.1.1 of the FBC, Residential, as applicable.

For products falling under Florida Rule 61G20-2.008 verification that the report holder's quality assurance program is audited by a quality assurance entity approved by the Florida Building Commission (or the building official when the report holder does not possess an approval by the Commission), to provide oversight and determine that the products are being manufactured as described in this evaluation report to establish continual product performance is required.

This supplement expires concurrently with ER-356.

For additional information about this evaluation report please visit www.uniform-es.org or email us at info@uniform-es.org